

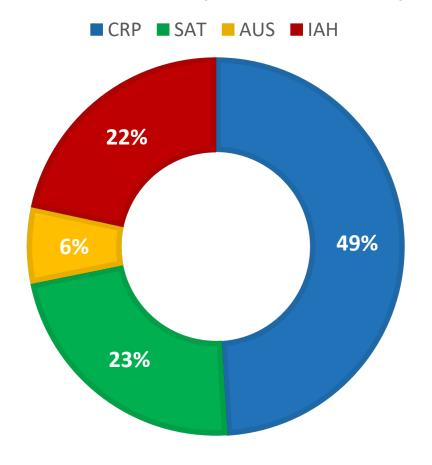
Corpus Christi International Airport (CRP)

Air Service Update

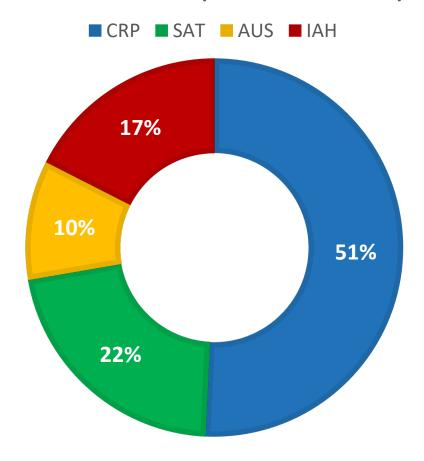
January 2023

CRP Market Retention

AIRPORT OF ORIGIN DECEMBER 2022 (WITHIN 45 MILES)



AIRPORT OF ORIGIN DECEMBER 2021 (WITHIN 45 MILES)

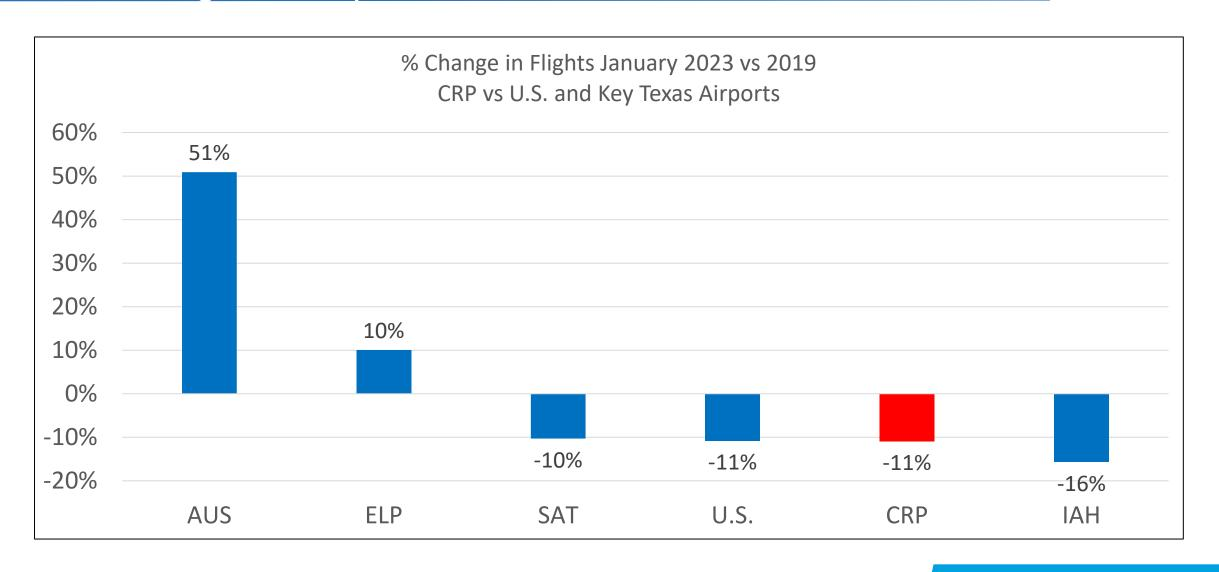


*Source: ArcCorp

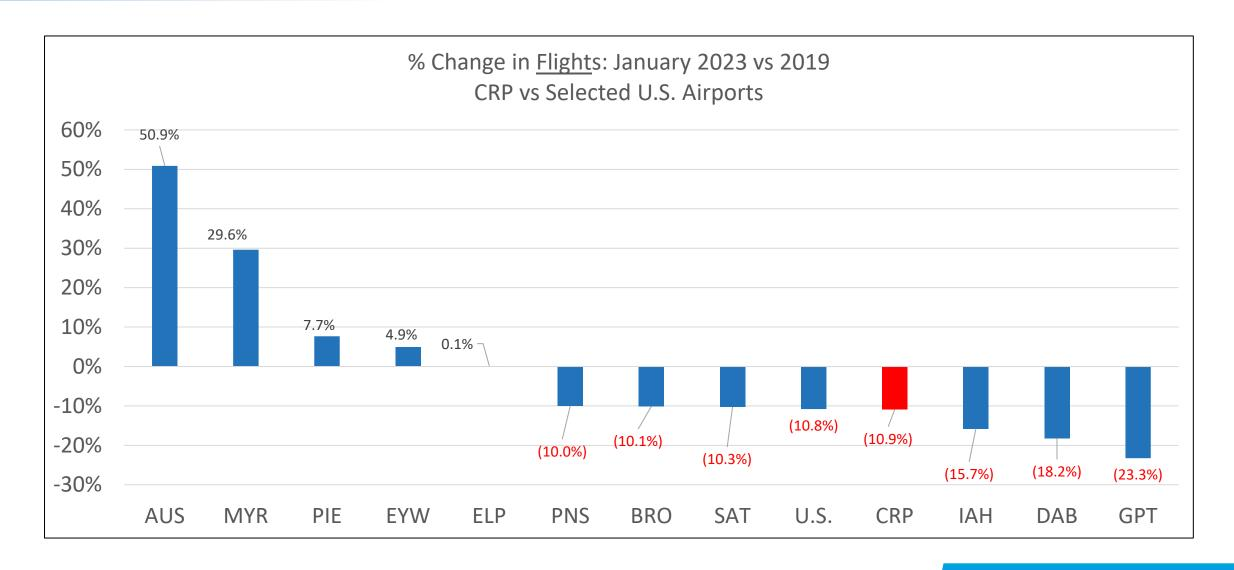
CRP Future Scheduled Capacity: January-May

Destination	Airline	Change from 2019 - Monthly Flights and Seats													
		Jan 2023			Feb 2023			Mar 2023			Apr 2023			May 2023	
		Flights	Seats		Flights	Seats		Flights	Seats		Flights	Seats		Flights	Seats
Percent Difference															
Dallas/Fort Worth, TX (DFW)	American	(6.9%)	(1.9%)		17.6%	21.0%		15.8%	15.8%		(6.8%)	(10.5%)		(19.8%)	(14.7%)
Houston-Intercontinental, TX (IAH)	United	(21.7%)	(27.7%)		(9.8%)	(16.7%)		(24.5%)	(24.1%)		(14.8%)	(12.9%)		1.3%	0.3%
Houston-Hobby, TX (HOU)	Southwest	(2.6%)	1.9%		(2.9%)	5.1%		(4.4%)	8.3%		(8.0%)	(3.2%)		(1.8%)	(0.8%)
Total		(10.9%)	(7.1%)		2.1%	4.3%		(5.6%)	1.2%		(10.0%)	(8.3%)		(9.2%)	(6.0%)

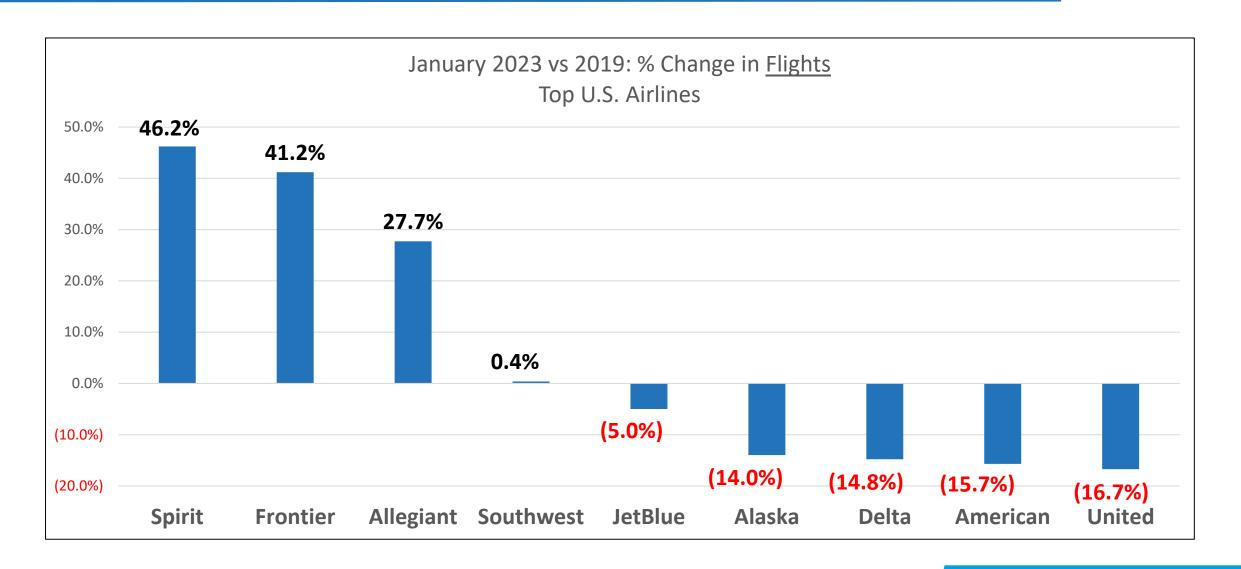
January Capacity Changes versus 2019: CRP versus U.S. & other regional airports



January Capacity Change versus 2019: CRP versus other selected markets



ULCCs continue to be more aggressive with capacity



Top 30 U.S. Airports seat capacity change: January 2023 vs 2019

