

#### Petition Requesting Annexation by Area Landowners (1 Tract, 161.56 acres)

Second Public Hearing

City Council Presentation
 April 23, 2019



# Background

- On February 26, City Council adopted a resolution acknowledging the request for annexation and setting a schedule to conduct the required public hearings and possible Ordinance adoption that would annex the property.
- Council approved a reimbursement from the Wastewater Trunk Line fund for lift station and other related improvements on May 8, 2018.
- No decision about the annexation is being made today.
- Staff providing the Service Plan and results of the Fiscal Impacts Analysis.
- Council holding a public hearing.

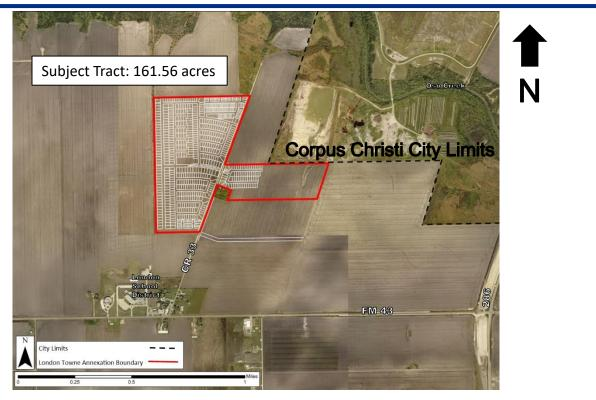


#### Aerial Overview of Annexation Tract





#### **Annexation Tract**

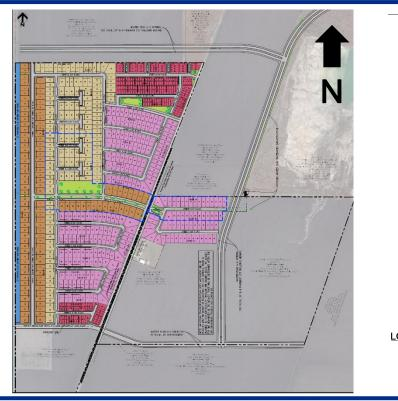





# **Planned Development**

London Towne Subdivision:

- 161.56 acres
- 660 housing units
- Approximately
  15 years to
  buildout
- 2+ acres park (HOA to maintain)
- Average unit sales price estimated at \$270,000







# Fiscal Impact Analysis – General Fund

Average Cost/Revenue Method:

- Population = 325,605
- Non-Farm Empl. = 186,969
- Service Population (Pop.+ ½ Jobs) = 419,090
- Av. Household size = 2.7 ppl

#### Revenue Estimate:

- Estimated increased property tax and sales tax revenues
- Per-capita estimate for other General Fund Revenues (ex. Solid Waste)

#### Cost Estimate:

 Per-capita estimate for General Fund Expenditures (est. \$624 per capita)

Note: Not all General Fund Revenues and Expenditures projected to increase.

Example: Fire Department Budget \$58,484,506 / 419,090 = \$139.55 per person 660 households x 2.7 persons per household x \$139.55 = \$248,700

Sources: FY2018-2019 City of Corpus Christi Adopted Budget; 2017 Census Population Estimates; 2017 American Community Survey; 2017 Texas Workforce solutions Quarterly Census of Employment and Wages Report.



# Fiscal Impact Analysis – General Fund

Projected Increase in General Fund Costs & Revenues (1)	<u>YEAR 1</u>	<u>YEAR 5</u>	<u>YEAR 10</u>	<b>BUILDOUT</b>
Projected Increase in Annual General Fund Expenditures	<b>\$0</b>	(\$337,100)	(\$758,400)	(\$1,112,300)
Projected Increase In Annual Ad Valorem Tax Revenues (M&O)(2)	\$200	\$209,000	\$470,000	\$689,300
Projected Increase In Annual Sales Tax Revenues (General Fund)	<b>\$0</b>	\$30,900	\$69,400	\$101,800
Projected Annual Increase In Other General Fund Revenues	\$0	\$87,700	\$193,400	\$282,200
Projected Net Annual General Fund Impacts	\$200	(\$9,500)	(\$25,600)	(\$39,000)

(1) Rounded to the nearest \$100.

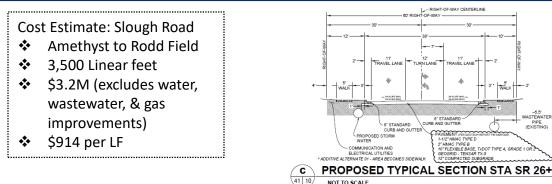
(2) Excludes \$0.02 in M&O that is designated for residential street reconstruction.

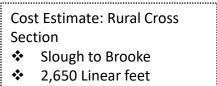
TESTING MODEL ASSUMPTIONS	BUILDOUT
Average Unit Sales Price of \$285,000 (prev. \$270,000)	\$5,000
Household Income \$108,000 (prev. \$77,000)	\$1,800

Sources: FY2018-2019 City of Corpus Christi Adopted Budget; 2017 Census Population Estimates; 2017 American Community Survey; 2017 Texas Workforce solutions Quarterly Census of Employment and Wages Report.



### County Road 33

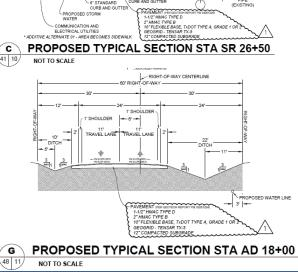




\* \$990K (excludes water, wastewater, & gas improvements)

......

\$351 per LF \*



~5.5

PIPE



## County Road 33

#### CR 33


 FM 43 to north end of London Towne

.....

✤ 5,500 Linear Feet

#### Cost Estimate: CR 33

- ❖ Construction Costs =
  > \$1.9 M \$5 M
- ❖ Debt Service (20 Yr @ 5%) =
  ▷ \$1.2M \$3M





## **Street Construction Revenues**

Projected Increases in Street Revenues (1)	YEAR 1	YEAR 5	<u>YEAR 10</u>	
Projected Increase In Annual Ad Valorem Tax Revenues (\$0.02 for Residential Street Reconstruction Program)	\$0	\$10,800	\$24,300	\$35,600
Projected Increase in Annual Transfer to the Streets Fund (2)	\$0	\$17,800	\$39,800	\$58,300
Projected Increase In Annual Street Maintenance Fee Revenues (\$5.38 per month per unit)	\$0	\$12,900	\$29,100	\$42,600
Projected Increase In Annual Ad Valorem Tax Revenues (Debt Service / Bond Program)	\$100	\$118,600	\$266,700	\$391,100

(1) Rounded to nearest \$100.

(2) The estimated transfer from the General Fund is calculated using 6% of the General Fund Revenue less any grant revenue, industrial district revenue and residential street property



#### **Annexation Schedule**

- 2-26-2019 City Council Annexation Resolution
- 3-15-2019 Written Notices Mailed to Public & Private Service

#### Providers

- 3-31-2019 Public Notice for 1<sup>st</sup> Public Hearing
- 4-07-2019 Public Notice for 2nd Public Hearing
- 4-16-2019 1<sup>st</sup> City Council Public Hearing
  - 4-23-2019 2<sup>nd</sup> City Council Public Hearing
  - 5-14-2019 1<sup>st</sup> Reading of an Ordinance
  - 5-21-2019 2<sup>nd</sup> Reading of an Ordinance Annexation Complete